Badges & Rewards U43


A look forward...

- The following is intended to outline our general product direction. It is intended for informational purposes only and is not to be incorporated into any contract. It is not a commitment to deliver any material, code, or functionality, and should not be relied upon in making purchasing decisions.
- The development, release, and timing of any features or functionality described in this communication remains at the sole discretion of Saba and may change at any time, with or without notice.
- This information is shared under explicit non-disclosure agreements.



Copyright Information

- Materials subject to change without notice
- Any upgrades you make may need new training and documentation
- Copying is prohibited in whole or part



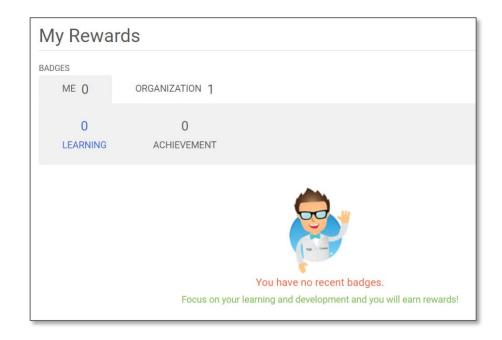


TIM Makes Intelligent Badge Recommendations

What?	Integration between Badge Rewards and TIM Recommendations. When on Rewards page, learner can ask TIM for personalized recommendations that have badge rewards. From results, user can add or ignore the recommendations to their plan	
Why?	Introduces TIM to users who may not have seen recommendations in other flows, while TIM helps learners get started with rewards.	
Where?	Me > My Rewards	
Key Notes	 Access to My Rewards page is controlled by Foundation/Rewards service TIM on Rewards page is controlled by Foundation/Recommendations Service 	



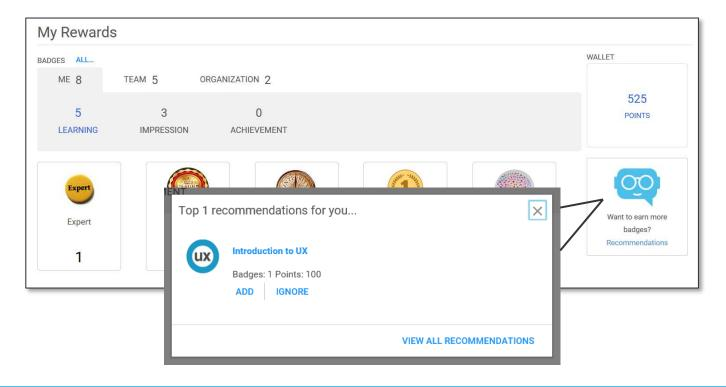
TIM Makes Intelligent Badge Recommendations



Before: TIM shows only on page if user has no badges and advice is generic.

SABA

Now: TIM persists even if you have badges. TIM provides advice that is customized to you. From this page, TIM focuses on your attention on recommendations that will generate more badges but still gives you access to all recommendations.



Time Frame Filtering for Rewards Date

What?	Time Frame filtering for the Rewards Page	
Why?	No need to scroll through long list of badges	
Where?	Me / My Rewards	
Key Notes	 Default view is one year. This is not configurable. If you change the time frame this will persist while you look at other badge information (team badges, org badges) 	My Rewards
		BADGES ALL 3 Months

6 Months

1 Year

All

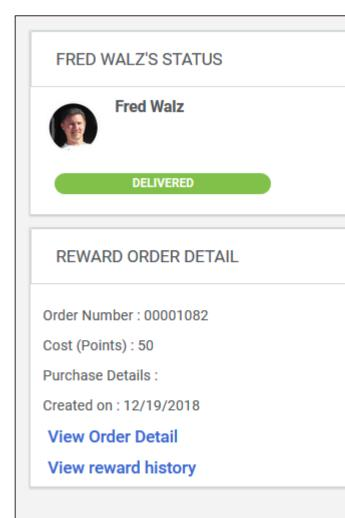


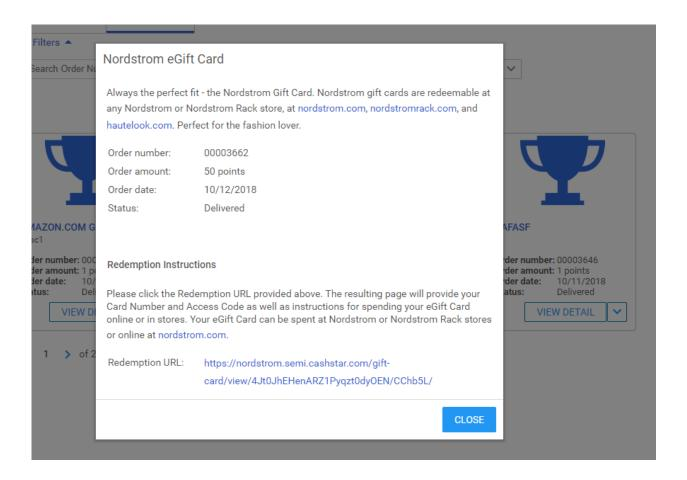
Reward Redemption Improvements

What?	 On Reward Item details page, consolidated "Your Next Steps" widget and move "View Reward History" link to Reward Order Detail widget. Improve messaging here if user has not redeemed this reward before. On Rewards Item details page, label for button will be changed to "Redeem Again" if user has redeemed item previously. This is consistent with the My Wallet page. From Me>Rewards>My Wallet>Order history, end user can popup order details, coupon code, purchase details, redemption instructions including URL, cart details. For Easier Access, past reward orders will also be available via Order History For Rewards admin search, Display for User / Enabled attribute will be added by default in find reward page's condition and display column. Search attribute will set true value. 	
Why?	Improve Reward Redemption Usability	
Where?	My Orders Reward Item details page	
Key Notes		



Reward Redemption Improvements







Saba Cloud Customer Community http://community.sabacloud.com

Saba Online Help Education & Training Documentation Product Discussion Group Saba Events



